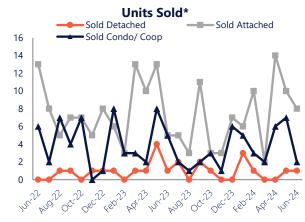
# THE LONG & FOSTER

#### FOCUS ON: SEA ISLE CITY HOUSING MARKET

JUNE 2024

#### Zip Code(s): 08243





#### **Active Inventory**

The total number of homes available this month is 53 units, which is similiar compared to a year ago. This month's supply of available homes remained stable as compared to the previous month's supply.



Sea Isle City are defined as properties listed in zip code/s 08243

### Median Sale Price

Due to the relatively small number of units sold, the median sale price showed significant change this month. Last June, the median sale price for Sea Isle City Homes was \$999,999. This June, the median sale price was \$2,117,500, an increase of \$1,117,501 compared to last year. The current median sold price is higher than in May.

Median sale price is the middle sale price in a given month. The same number of properties are above & below the median.



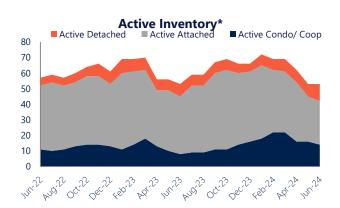
\*Detached, Attached, and Condo varies by local area Multiple Listing Service (MLS) definition. For more information regarding your specific market, contact one of Long & Foster's knowledgeable and experienced sales associates.

Rô

Information included in this report is based on data supplied by CMCAOR and its member Association(s) of REALTORS, who are not responsible for its accuracy. Does not reflect all activity in the marketplace. Information contained in this report is deemed reliable but not guaranteed, should be independently verified, and does not constitute an opinion of CMCAOR or Long & Foster Real Estate, Inc.

#### **Units Sold**

There was a decrease in total units sold in June, with 11 sold this month in Sea Isle City, a decrease of 39%. This month's total units sold is similar compared to a year ago.



## THE LONG & FOSTER MARKET MINUTE™

#### FOCUS ON: SEA ISLE CITY HOUSING MARKET

**Current Contracts** 

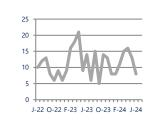
8

#### JUNE 2024

#### Zip Code(s): 08243



Down -13% Vs. Year Ago

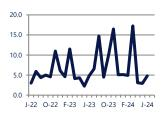


Down -43% Vs. Year Ago



**Up 3%** Vs. Year Ago

#### Months of Supply 4.8

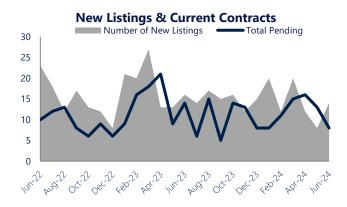


No Change Vs. Year Ago

#### Months of Supply In June, there was 4.8 months

In June, there was 4.8 months of supply available in Sea Isle City. The amount of supply is similar compared to a year ago.

Months of supply is calculated by dividing current inventory by current sales. It indicates how many months would be needed to sell all of the inventory available at the current rate of demand.



#### 200 Sale Price to List Price Ratio

In June, the average sale price in Sea Isle City was 98.2% of the average list price, which is 2.8% higher than at this time last year.

#### **Days On Market**

This month, the average number of days on market was 103, higher than the average last year, which was 78, an increase of 32%.



#### **New Listings & Current Contracts**

This month there were 14 homes newly listed for sale in Sea Isle City compared to 16 in June 2023, a decrease of 13%. There were 8 current contracts pending sale this June compared to 14 a year ago. The number of current contracts is 43% lower than last June.



Sea Isle City are defined as properties listed in zip code/s 08243.



\*Detached, Attached, and Condo varies by local area Multiple Listing Service (MLS) definition. For more information regarding your specific market, contact one of Long & Foster's knowledgeable and experienced sales associates.

RÉ

Information included in this report is based on data supplied by CMCAOR and its member Association(s) of REALTORS, who are not responsible for its accuracy. Does not reflect all activity in the marketplace. Information contained in this report is deemed reliable but not guaranteed, should be independently verified, and does not constitute an opinion of CMCAOR or Long & Foster Real Estate, Inc.